

# 裕民航運股份有限公司

**U-Ming Marine Transport Corporation** 

TWSE Stock code: 2606 TT

凱基證券

2021年第三季線上投資論壇

## Disclaimer

This presentation contains forward-looking statements. These forward-looking statements are subject to risks, uncertainties and assumptions, some of which are beyond our control. Actual results may differ materially from those expressed or implied by these forward-looking statements. Because of these risks, uncertainties and assumptions, the forward-looking events and circumstances discussed in this presentation might not occur in the way we expect, or at all. You should not place undue reliance on any forward-looking information.

In preparing the information herein, U-MING have relied upon and assumed, without independent verification, the accuracy and completeness of all information available from public sources or which was provided to U-MING or which was otherwise reviewed by U-MING. Neither U-MING nor its advisors have made any representation or warranty as to the accuracy or completeness of such information and nor do they assume any undertaking to supplement such information as further information becomes available or in light of changing circumstances. None of U-MING, nor any of their respective affiliates, advisers or representatives shall have any liability whatsoever (in negligence or otherwise) for any loss howsoever arising from any use of this presentation or its contents or otherwise arising in connection with this presentation. Neither this presentation nor any of its contents may be reproduced to a third party without the prior written consent of U-MING.



# 營運績效

# **Key Performance**

凱基證券 2021年第三季線上投資論壇



### 船隊統計

#### Fleet

船舶類型 Type		凸舶 (艘/載重 operation (no.		新訂在建 Newbuilding und	船舶 (艘 / 電 der construct	
超大型礦砂船 VLOC	2/	650,000		0/	0	
海岬型 Capesize	15/	2,856,785		8/	1,600,000	
巴拿馬極限型 Panamax	13/	1,098,330		4/	400,000	
輕便型 Supramax/ Ultramax	6/	361,097		0/	0	
水泥船 Cement Carrier	4/	43,124		0/	0	
油輪 Oil Tanker	4/	986,000		0/	0	
風電船 Offshore Wind Vessel	2/	78		2/	100	
小計 Sum	46 /	5,995,414		14/	2,000,100	
總計 Total			<u>60</u> / 7	7, <u>995,514</u>		



### 2021 H1 EPS表現創下2011年以來新高

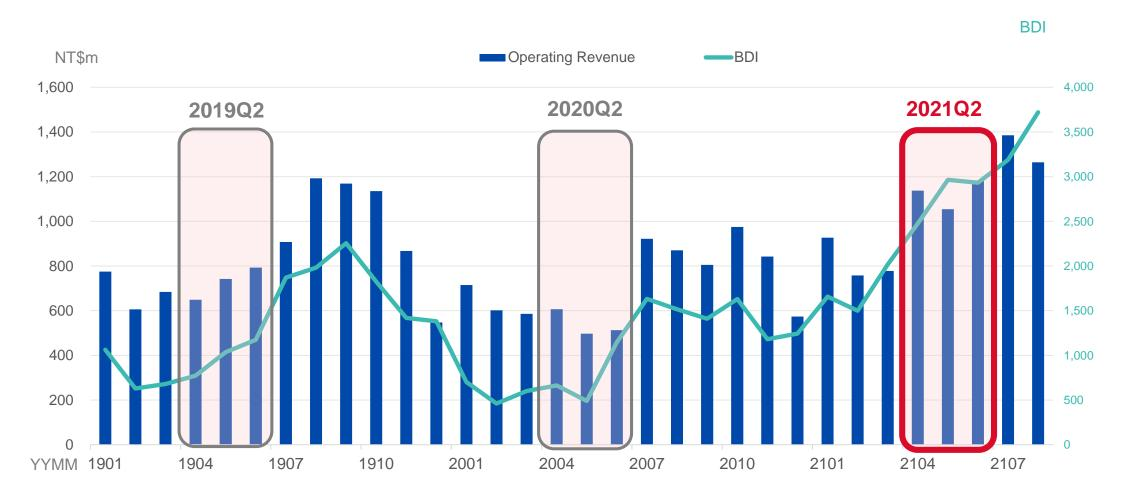
#### Our Best Half-Year Result in 11 Years

Year		2021 H1	2020 H1 comparison
Revenue	(NT\$M)	5,834	+ 66%
Net Profit	(NT\$M)	1,375	+ 484%
EPS	(NT\$)	\$1.63	+ 484%
EBITDA %		46%	+ 51%
Average BDI		2,257	+ 229%
Cash on hand	(NT\$M)	12,699	-17%
ROE %		12.0%	+ 489%
ROA %		4.6%	+ 484%
Liability %		62%	+ 2%
Operating Cash Flow		1,653	+ 16%



#### BDI指數創下11年來新高

U-Ming's Monthly Revenue vs. BDI trend from 2019 till Aug 2021





# 市場展望

# Market Outlook

凱基證券

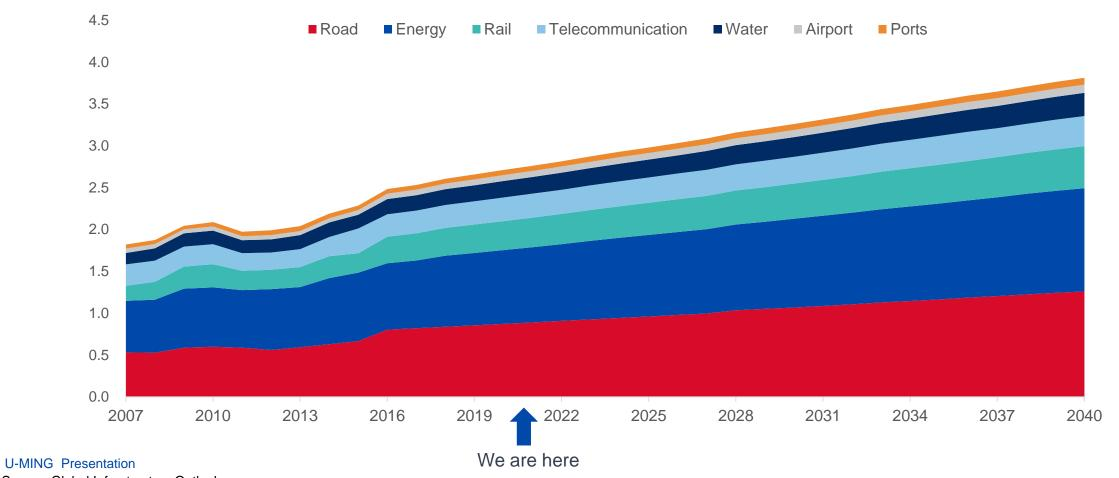
2021年第三季線上投資論壇



### 基礎建設是推升BDI重要關鍵

#### Infrastructure demand

#### 全球基礎建設投資(兆美元)

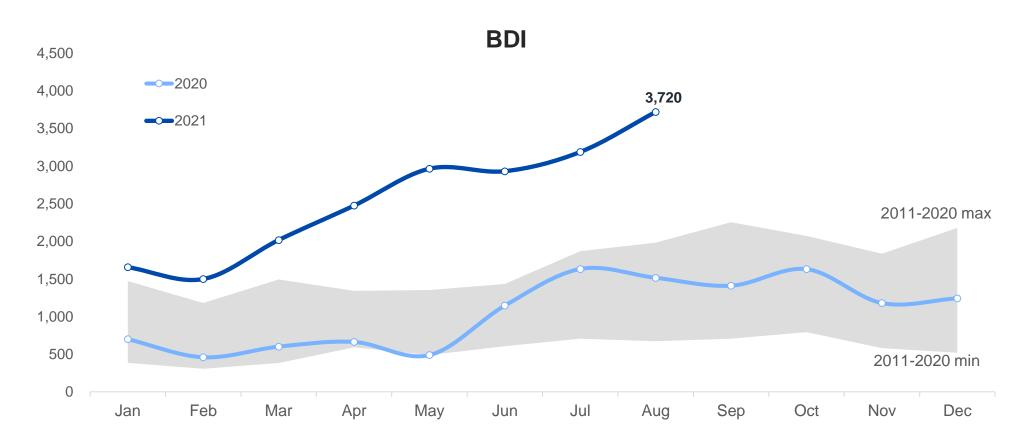


Source: Global Infrastructure Outlook



#### BDI指數續揚 航運市場迎來旺季

BDI hit 4,235 in Aug, venturing into this territory for the first time since June 2010.



U-MING Presentation Source: Baltic Exchange

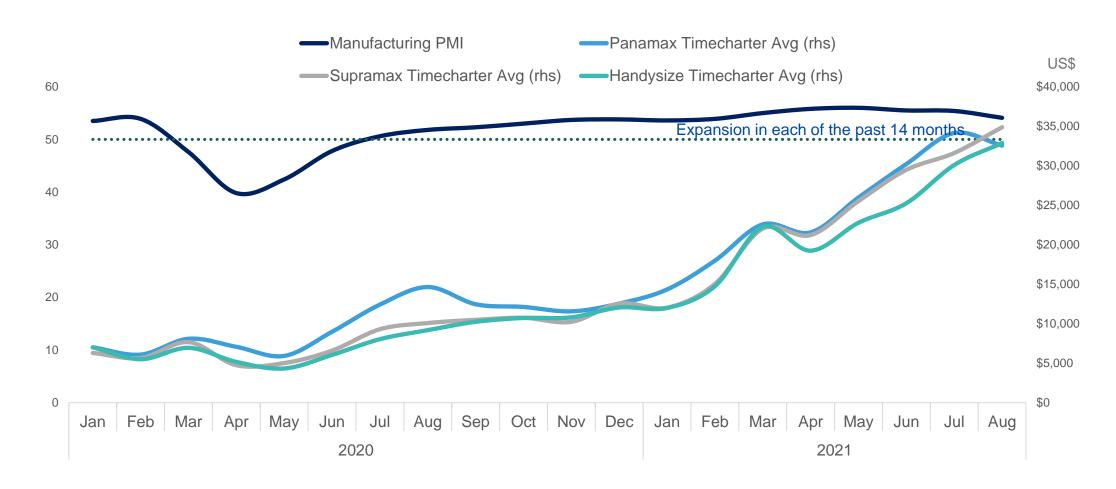


### 低基期影響中國經濟大幅成長 整體處於恢復進程 China rebounds with an economic growth target above 6%



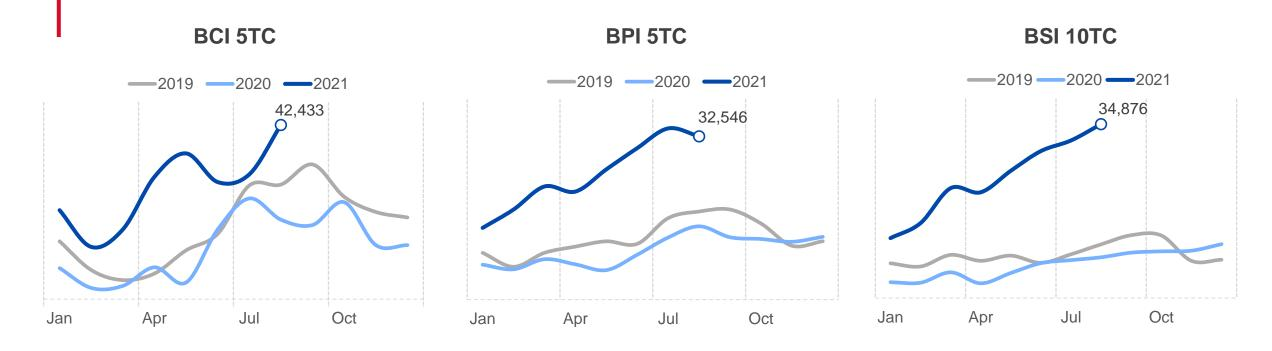


# 2021 PMI 持續擴張 製造業復甦帶動次要乾散貨海運需求 Loading demand of minor bulks on the back of expanding PMI in 2021





### 日租金收益成長 Spot market TCE



8 months average: \$27,258

YOY: 153%

8 months average: \$24,911

YOY: 184%

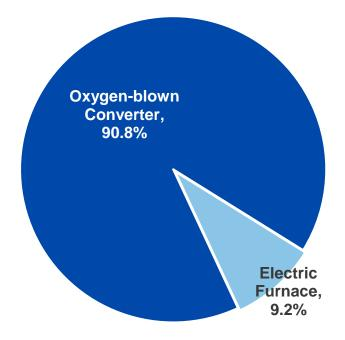
8 months average: \$23,974

YOY: 353%

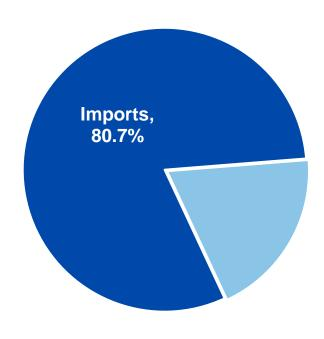


# 中國粗鋼生產以高爐製程為主 原料長期以含鐵量高的進口鐵礦石為主 Demand for seaborne iron ore remains strongly China-centered

中國2020粗鋼產量 (依製程)



中國 2020 鐵礦石需求 (依來源)



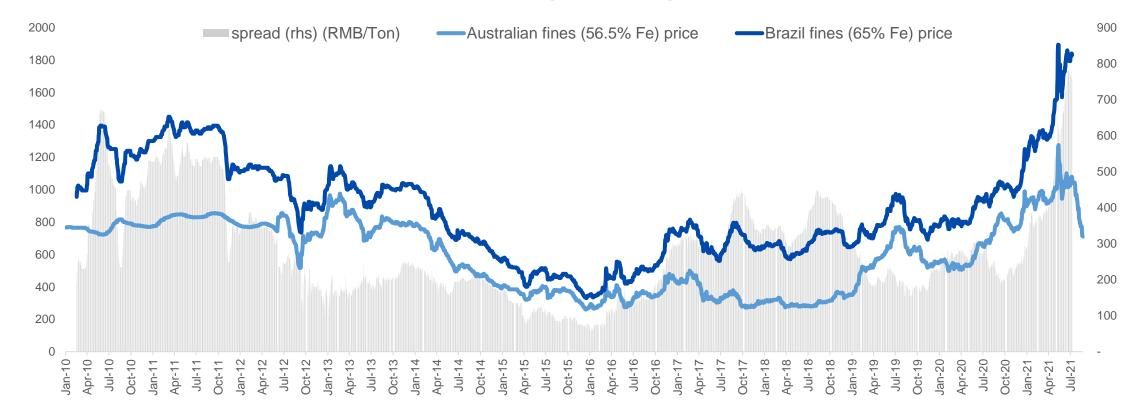
依 90.8% 粗鋼由高爐生產、每噸消耗 1.5 噸鐵礦石估算



#### 鋼廠增效減排推升高品位鐵礦石需求

China's commitments to cut overall pollution are improving iron ore grades to raise steelmaking efficiency

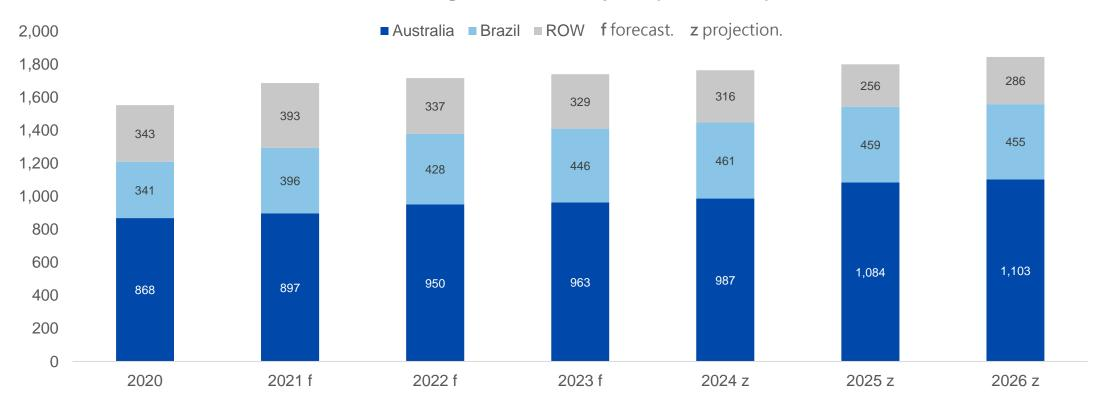
#### Iron ore price spread between high and low grades at record levels





#### 預期未來澳洲及巴西仍是主要鐵礦砂出口國 巴西復產成長較快 Global seaborne iron ore trade remains dominated by Australia and Brazil 2020-2026 CAGR: World: 2.9%, Australia: 4.1%, <u>Brazil: 4.9%</u>

#### Outlook for global iron ore exports (million tons)

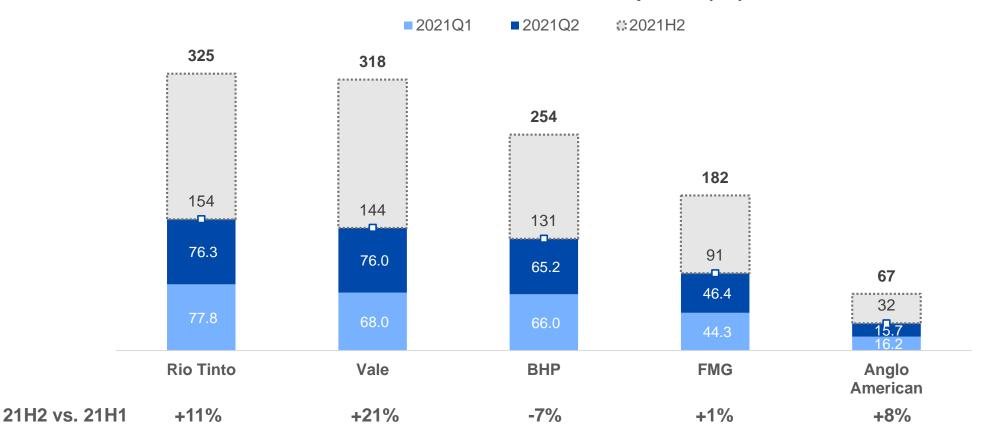




#### 主要礦商供貨穩定增長

#### Major miners expect a stable growth of iron ore production





U-MING Presentation

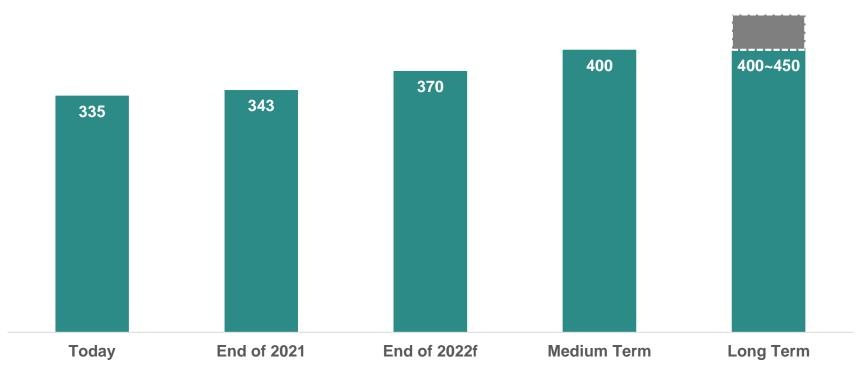
Source: 2021 2nd quarter reports of Company



### VALE 預計 2022 加速鐵礦石復產 全年產能預計將增加 8%

VALE foresees a 27mt increase in production in 2022







#### 中國鋼鐵需求佔全球一半以上 逐步進入永續成長的高原期

China is accounting for 55% of global steel demand and reaching its sustainable growth

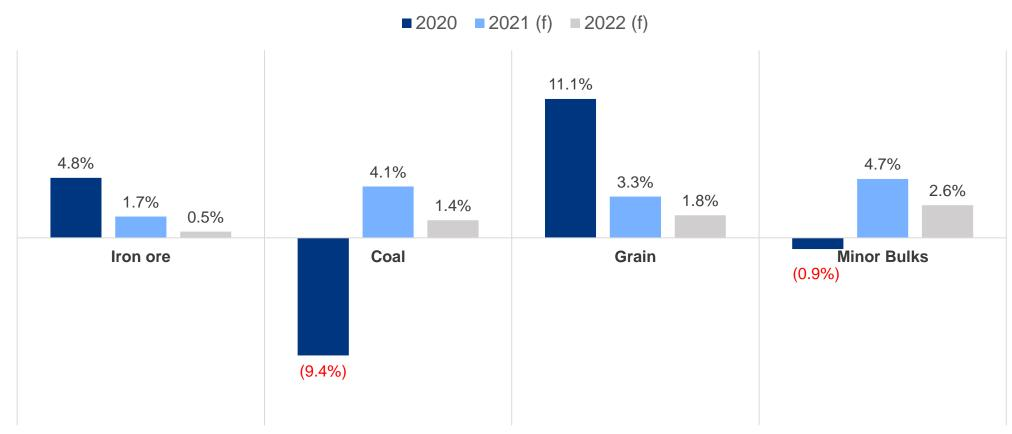
	Milloir	n tons	YOY growth rate	
	2021 (f)	2022 (f)	2021 (f)	2022 (f)
World	1,874.0	1,924.6	5.8%	2.7%
World excl. China	849.1	889.5	9.3%	4.7%
Developed economies	371.0	386.4	8.2%	4.2%
China	1,024.9	1,035.1	3.0%	1.0%
Developing economies excl. China	478.2	503.0	10.2%	5.2%
ASEAN (5)	73.0	77.7	6.2%	6.5%
MENA	66.0	68.7	6.1%	4.1%



#### 預估乾散貨貿易穩定成長

Bulker market could see positive impetus in 2021 and into 2022

#### YOY change in tonnes of dry bulk trades

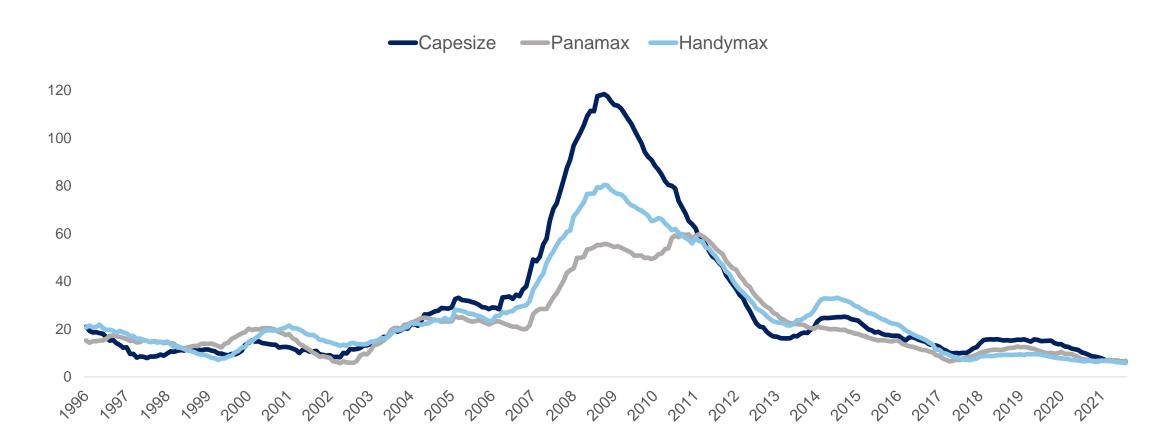


U-MING Pre Source: Clarksons SIN



#### 船隊訂單維持歷史低檔

Bulkcarrier orderbook falls to an all-time low less than 7%

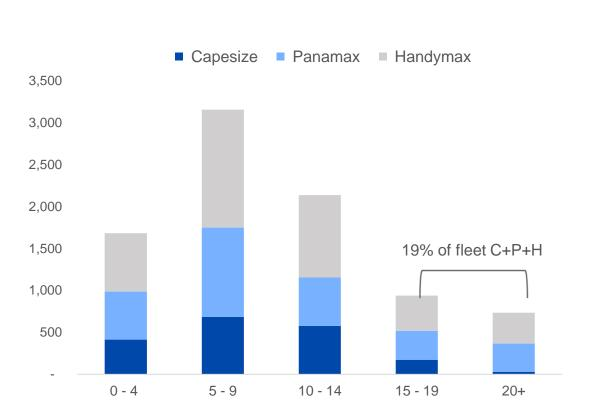




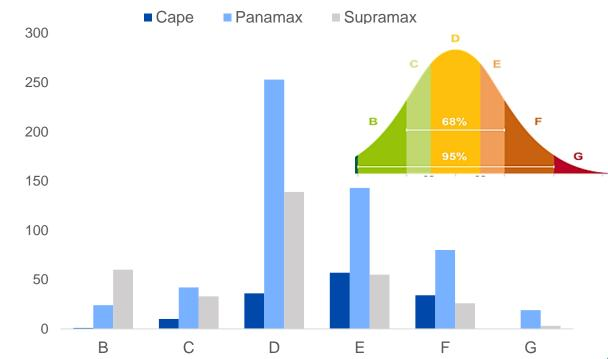
#### 預期環保因素將加速淘汰老舊船型

Age profile (no.)

#### More environmentally unfriendly vessels to be phased out



# RightShip GHG Emission Rating profile 16+ years old bulkers (No.)

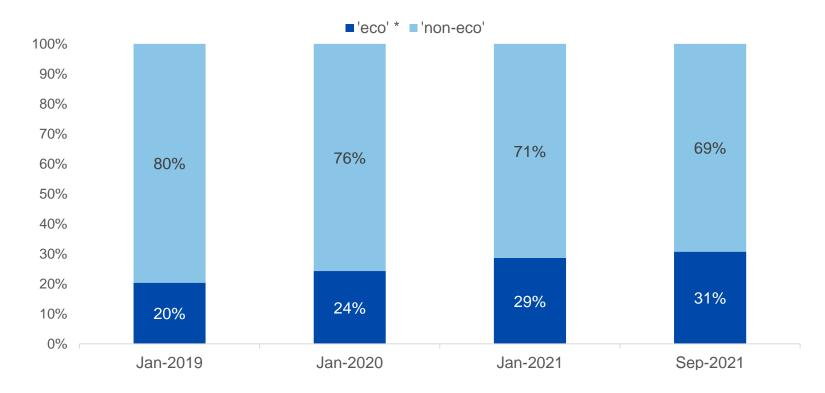


U-MING Presentation Source: Clarksons SIN; RightShip



尚有7成現有船未達環保節能定義 預期船東將改裝或減速以符合IMO新規定69% of the fleet are still 'non-eco' and of lower potential for speed reductions to meet EEXI\* requirements coming into force in 2023

**DWT** % of Eco and Non-eco dry bulks

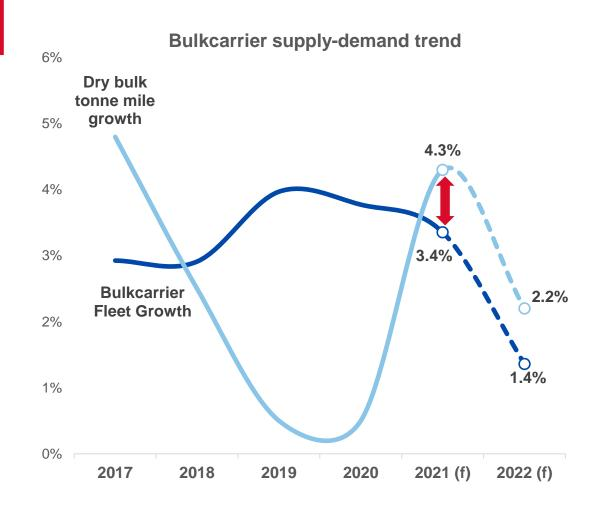


<sup>\*</sup> EEXI: Energy Efficiency Existing Ship Index

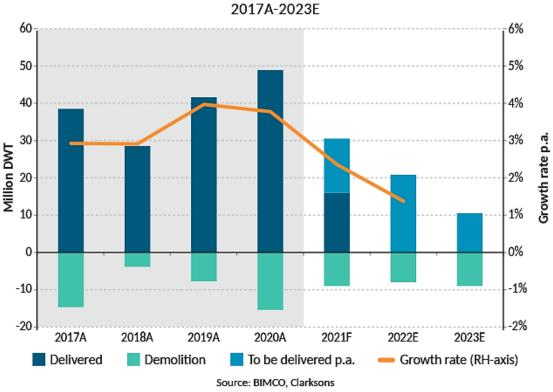


#### 船噸供給不足推升航運市場漲勢

#### Lower growth of tonnage as a result of fewer deliveries and an impetus for recoveries



#### Dry bulk ship fleet growth



A is actual. F is forecast. E is estimate which will change if new orders are placed. The supply growth for 2021-2023 contains existing orders only and is estimated under the assumptions that the scheduled deliveries fall short by 10% due to various reasons and 30% of the remaining vessels on order are delayed/postponed.




#### 「四C」將主導2021下半年之散裝航運市場

#### The Four C's will dominate the second half of 2021 shipping markets

- To facilitate steel output cuts in China, taxes could be imposed to minimize export volumes in 2021 2H.
- China's domestic steel demand has been undermined by the country's deleveraging campaign, targeting property and infrastructure sectors.

 Fleet inefficiencies in the form of port congestion, quarantining and changes to voyage lengths.



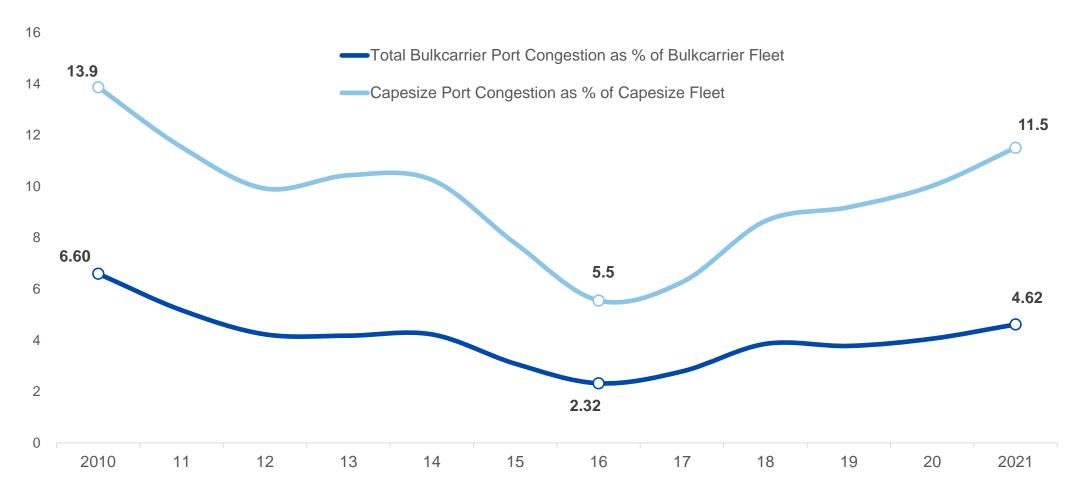
- The acceleration of Covid-19 variants in Asia.
- India reports sharp surge in new Covid-19 cases due to spike in Kerala.

 Decarbonisation will present "the greatest challenge to shipping over the next years."



#### 塞港情況嚴重 逼近10年前紀錄

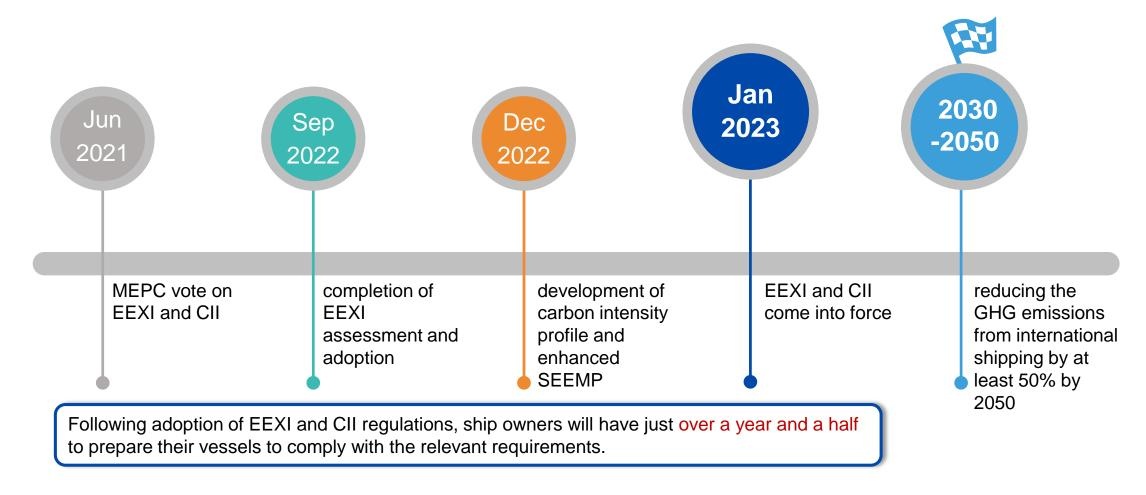
Port congestion chaos underpins bulk carrier rates, now at their highest in 11 years





# 預計2023年生效之船舶效能指數(EEXI)和營運碳強度指標(CII)將減少船噸供給

New IMO Carbon Intensity Regulations will come into force in 2023, decreasing ships ' supply



U-MING Presentation
Source: marine-offshore.bureauveritas; Clarksons

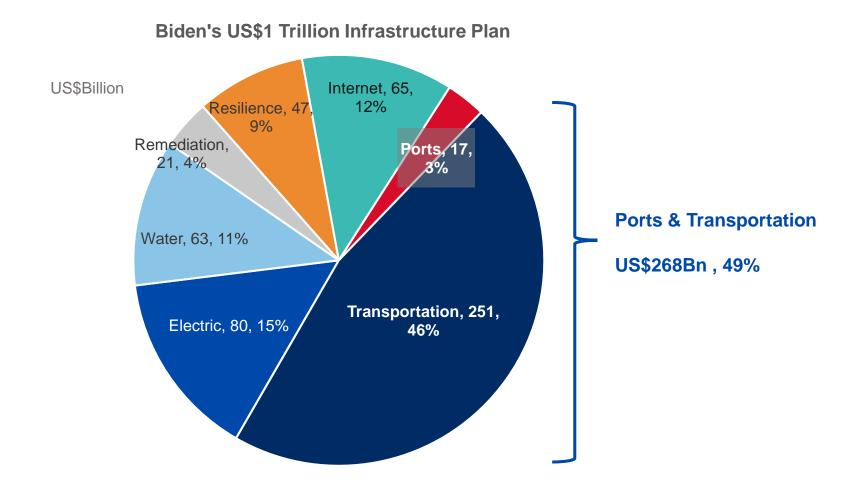
**EEXI**: Energy Efficiency Existing Ship Index

CII: Carbon Intensity Index



#### 拜登政府一兆美元之基礎建設法案 將推升散裝產業後續利多

U.S. Senate Passes \$1 Trillion Infrastructure Bill on a wide variety of public investments, ranging from roads and bridges to education and health care.

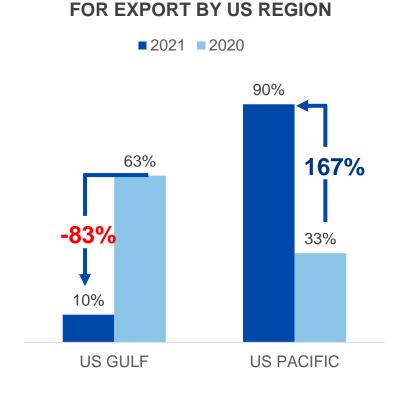


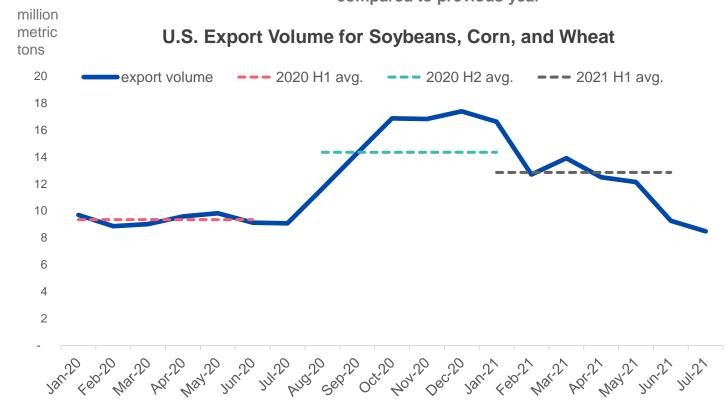


#### 艾達颶風重創美國墨西灣沿岸 減少穀物出口量 短期影響中小型船隻運價 Hurricane Ida Threatens U.S. Grain Exports



Grains inspected and/or weighed for export reported in week ending Sep 02,2021 compared to previous year





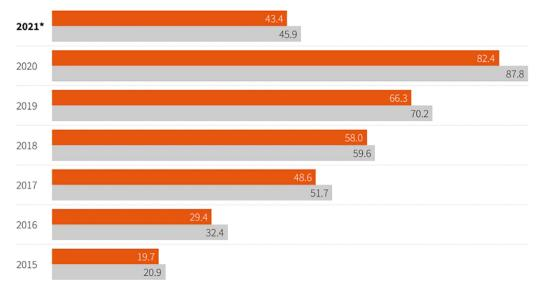


### 全球最大鋁土礦出口國幾內亞政變 促鋁價飆十年新高 出口港現已恢復正常 Bauxite exports continue despite Guinea coup causing bauxite prices rise

#### **Guinea's bauxite production and exports**

Guinea is the world's second-biggest producer of bauxite, the aluminium ore, supplying all major markets of the world.

Export (million tonnes)Production (million tonnes)



Note: \*January-June

Source: Ministry of Mines and Geology, Guinea



**U-MING** Presentation

Source: Reuters; The London Metal Exchange



# 經營策略

# **Business Strategy**

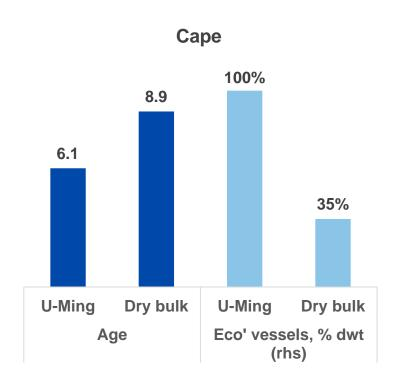
凱基證券

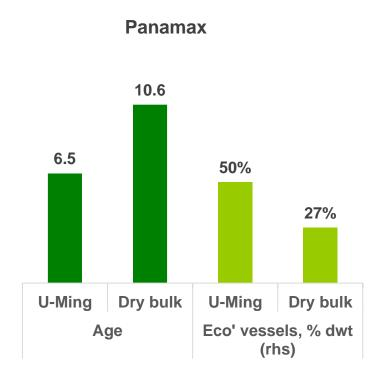
2021年第三季線上投資論壇

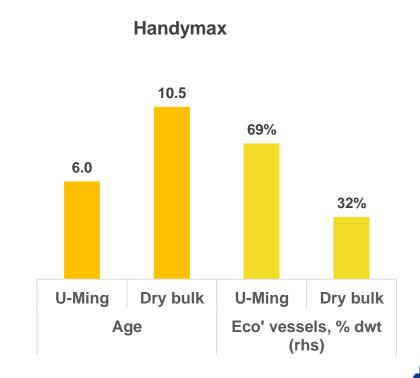


### 自有船隊持續汰舊換新轉型優化

#### Driving a fleet of eco-efficiency for a sustainable tomorrow

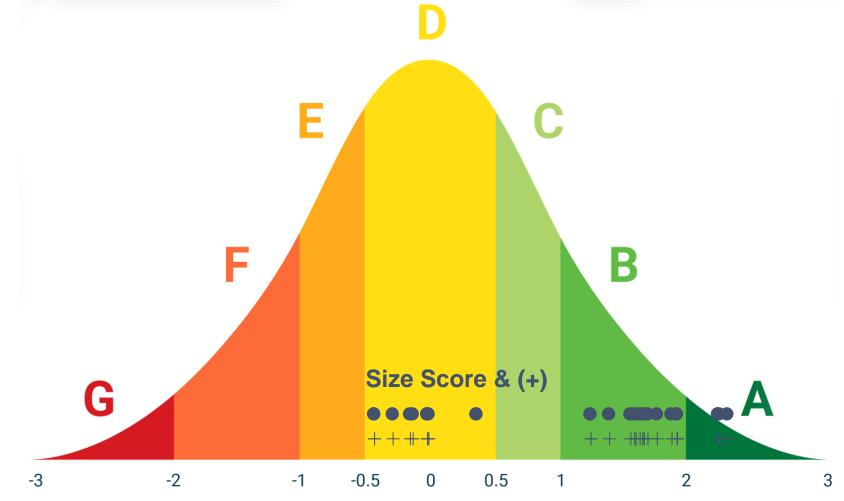








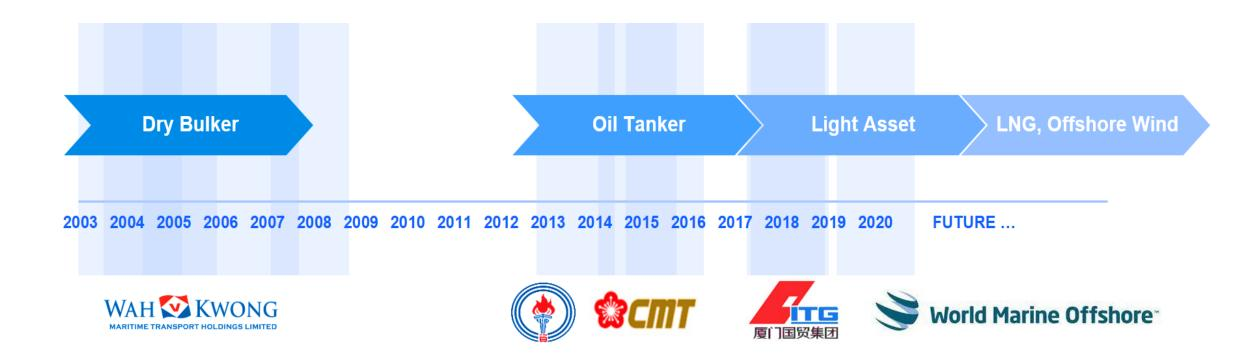
履行承諾善盡船東責任 船隊達標溫室氣體排放標準 Upgraded vessels sitting within "greener" GHG Rating bands





### 策略聯盟共享合資夥伴優勢 拓展業務規模

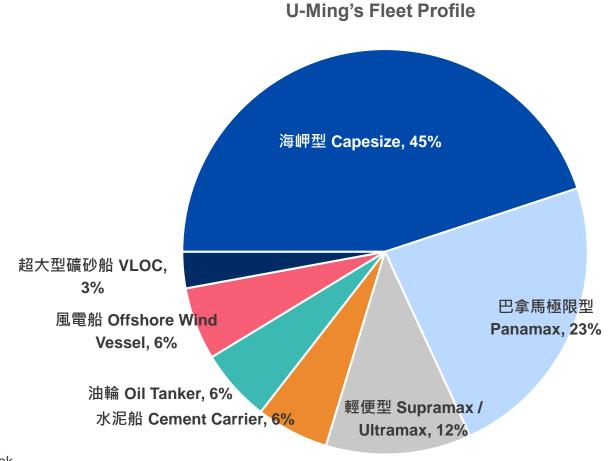
Joint ventures expansion to leverage partners' advantages





## 多元經營 分散市場風險

#### Diversity of fleet to diminish market risk



<sup>\*</sup> 百分比依艘數計算,含Orderbook



#### 簽訂長期合約 建立穩定獲利

Long-term contract portfolio to secure stable profit

#### **VALE 25-year COA** 01

2 x 325,000-dwt VLOC started in 2020Q3

**Anglo American 10-year Time Charter** 02 4 x 190,000-dwt dual-fuel Tier III Capesize to be started in 2022Q4

1-4 year Time/Voyage Charter with major iron ore miners, grain traders, steel companies, power companies

7-year Bareboat Charter 2 x ROC-flag WS25 CTV started in 2021Q1



# THANK YOU